
Best-Selling DVDs From Video Velocity --- 800.284.3362

www.videovelocity.tv // trikpony@aol.com SAVE \$\$: 10% less for 2, 15% for 3 or more!

Dr. Robert M. Miller


Dr. Robert M. Miller is one of the most well-known & respected equine veterinarians, & an expert on horse behavior. Recipient of the 2012 Western Horseman of the Year Award, he has lectured around the world at veterinary colleges, & horse expos, & authored many best-selling books and DVD's.



Dr. Miller's Newest! LH - \$39.95

Lameness: Its Causes & Prevention - Dr. Robert M. Miller - Do you want to learn how to keep your horse sound for a lifetime? This DVD will show you how. Dr. Miller explains how lameness is caused by: age, defective conformation, nutrition, lack of exercise, injury from an unsafe environment, inappropriate ground surfaces, improper foot care, laminitis, infection, genetics, and the most detrimental of all, too much work at too young an age. Included are chapters on physiology and keeping your horse sound. Dr. Miller shows how he ascertains where a


horse is lame, something that's often quite confusing, as well as the latest innovative ways of treating lameness, with Shane Miller, DVM. Julie Winkel's Conformation Clinic and Mary Cottrill's Natural Hoof Trimming chapters provide insight into how your horse's anatomy and hoof care also contribute to soundness. 93 minutes.



EL - \$39.95


Early Learning, The Complete Training of the Newborn Foal

Dr. Robert M. Miller - This is the imprint training DVD from the world's foremost authority. Dr. Miller will teach you how he takes a foal from birth and trains it to be respectful and not afraid of common objects (paper, plastic, clippers, etc), and procedures (worming, shoeing, bridling, etc.). Covers halter training and trailer loading, too. Endorsed by top breeding farms! 2 hrs.



SH - \$39.95

Safer Horsemanship - Dr. Robert M. Miller - From his decades working as a large animal vet, Dr. Miller has developed safe, easy ways to work around horses without being hurt. This DVD shows how to safely catch, halter, & lead a horse, use the "3 Points of Contact" when working on a horse so that you won't be stepped upon, bitten or kicked. Also, how easily examine a horse's teeth & ears, administer eye medication, clean its sheath or udder & safely tie. Riding safety is also show, from tacking & untacking, to preventing runaways while on the trail. 1 hr., 15 min.



Understanding Horses & Using This Knowledge to Solve Common Behavior Problems - Dr. Robert M. Miller -'Natural Horsemanship" is a very popular method of training horses, but why does it work so well? Dr. Miller explains the 10 equine characteristics & how this new-age horsemanship takes advantage of these inherent behaviors. He shows how to use this nowledge when trying to catch a horse, keep it from balking or being disrespectful, how to teach your horse to stand while tied, be easy to inoculate, trailer load &

not run for home when out on the trail. 2 hrs., 15 min.



FF - \$29.95

Foaling Fundamentals

This award-winning classic is now on DVD. Used by veterinary colleges in their teaching curriculums, Foaling Fundamentals covers all aspects to prepare the novice breeder. Details the complete care of the pregnant mare, the foaling process (shown live in real time), care of mother & baby and more. A comprehensive foaling kit list & diary is included. 60 min.

Foaling



Braiding & Clipping



Braiding Techniques

Learn all the styles of braiding for short & long manes, as well as tail braiding. Experts will show you how to braid the classiest hunter, the most elegant dressage horse, and the snazziest Arabian or baroque horse. Easy-to-understand graphics, and tips for practicing the two different styles of tail braiding (the braid "in "out")are shown. Includes tips on mane pulling, & keeping tails long & full. Great for all ages! 60 min.

Al Dunning

Al Dunning is not only the author of the best-selling book, "Reining," he is also the recipient of many awards, including the AQHA Professional Horseman of the Year. In the Showring he has won numerous AQHA, NRHA, & NCHA world championships, and many winning non-pros.




F1 - \$39.95

Al Dunning

The Progressive Steps of Foundation Training

The most comprehensive colt training DVD available, and Al's methods for starting horses are the safest & easiest to understand. Beginning in the round pen, Al accustoms a horse to being lunged, saddled, bridled & ground-driven. Next is riding, & Al shows how to make this transition smoothly. Training then progresses to the arena, developing body control & suppling, creating correct leads & round smooth circles. Includes riding outside the arena & techniques for bitting. 2 hrs.



Reining Fundamentals

Al Dunning - This DVD will teach you how to develop a reining prospect by breaking down the training into simple lessons. Chapters include: Selection of the Reining Prospect, Equipment, The Basics That Help Build Good Circles, Circles with Lead Changes, Perfecting Circles & Lead Changes, Backing, Showing, Stopping, Turnarounds, & rollbacks. Using this information, any one can teach their horse the basic maneuvers of reining! 1 hr., 55 min.



R2 - \$39.95

Advanced Reining Techniques - Al Dunning - Learn how to take a horse with basic reining training, & further develop & polish that talent. This DVD's chapters include: Equipment, Advancing from the Basics. Riding in the Bridle, Back, Bitting, Lead Changes & Circles, Fencing, Stops & Rollbacks. The program ends with Al putting it all together for you in a reining pattern, explaining his thought process, horsemanship, and the psychology of showing. 1 hr., 35 min.



C1 - \$39.95 Cutting Fundamentals


This classic title is now on DVD. It contains solid information about all the basics of cutting; from the small pen working with one cow, to the mechanical cow, & then to cutting out of the herd. Includes chapters on equipment, herd settling & more. 1 hr., 12 min.



Other Cutting DVD's

Comprehensive Cutting with Joe Heim & Greg Welch

This is your opportunity to learn the same techniques that placed Joe & Greg in the winner's circle time after time. They teach you their proven methods while in an actual cutting clinic, working with green & seasoned horses, & a broad range of students. 2 hrs.



BOM - \$19.95

The Best of the Masters Cutting 1984-1986

The Masters Cutting was the most spectacular event in the history of cutting! The top cutting horse riders & horses (open to any age & breed) competed, with the winner receiving 100,000 cash & a gold & diamond belt buckle. You'll see the champion & reserve works from 3 years of this incredible event. & the last performance of Smart Little Lena. 2 hrs.



CT - \$19.95


Clipping Techniques

Save money & clip your horse yourself! This DVD shows you all the equipment you'll need, and how to use it for complete body clips, various trims & show clipping. Clipping is not hard once you can see how to do it. Details are included on how to care for your equipment so that it will last you a lifetime, as well as safety measures to take to insure that the experience is a good one for both you and your horse. 60 min.




Bob Loomis

Bob Loomis is a member of the NRHA Hall of Fame and holds the record on NRHA Futurity wins. At his ranch in Oklahoma, he breeds and trains the top reining horses in the country, most sired by his legendary stallion Topsail Whiz. His best selling book, "Reining: The Art of Performance," is now out of print, so these DVD's are the only instructional tools available from Bob Loomis.



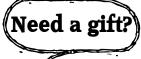
L1 - \$39.95 (Special!) The Bob Loomis Program For Training Young Horses

A complete program for initial halter training of the weanling, through round pen work & first saddling, to learning the basics of being ridden in the arena and out on the trail. Bob also shows you what he looks for in a performance prospect. This simple program is easy to implement with lots of practical information for any style of riding or competition. 90 min.



L2 - \$39.95 (Special!) The Bob Loomis Program For Training the Reining Prospect

Loomis has trained hundreds of reining champions, and he'll show you the program he uses to teach all his horses to circle, change leads, stop, turn & back up swiftly & smoothly. The program includes chapters about conformation, suppling in the round pen, and equipment. Every year Bob's horses are contenders in the NRHA Futurity; this DVD will help you be a champion, too! 2 hrs., 25 min.





"DVD's are always the perfect size. Just give us a call and we'll wrap it up -- no extra charge! And we'll send it on its way in time for that special occasion!"

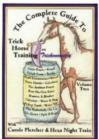
Carole Fletcher =

Carole Fletcher and her horses have entertained thousands with incredible tricks, and has frequently sold out clinics. Now her six volume "Trickonometry video series has been edited to three DVD's. With her Masters in Education, and two best-selling books, "Trickonometry" and "Healed By Horses," Carole is an expert in teaching -- with a big dose of fun! Great for all ages and all breeds of horses.



T1 - \$39.95

The Complete Guide to Trick Horse Training, or "Trickonometry" Volume 1 Carole Fletcher "Trickonometry" volume 1
This DVD covers the history of trick horse training and Carole's philosophy of teaching tricks: the "3 P's: Patience. Perseverance & Praise." You'll begin with simple tricks: acting ashamed, put your head on my shoulder, kissing, answering "No" & "Yes," smiling & pushing or "Drunkard's Shove." Next, learn: taking a hanky from your pocket, a hat off your head, picking up a hat & giving it to you, ringing a bell, waving a hanky, shaking hands, counting & stretching. 90 min.



The Complete Guide to Trick Horse Training or "Trickonometry" Volume 2 Carole Fletcher
This DVD will show you how to teach your horse to

drink from a bottle, serve drinks, untie knots, push a baby carriage or lawnmower & roll out the barrel, bow on one knee while dismounted & mounted, kneel on two knees, the Arabian prayer & camel stretch, pick up trash & put it in a barrel, play basketball, wave a flag & spin a rope, count, wave a foreleg "Howdy," lie down & play dead, sit up & be mounted, & rise with you aboard from a sit, to a stand. Sensational! 90 min.



T3 - \$39.95


The Complete Guide to Trick Horse Training or "Trickonometry" Volume 3 Carole Fletcher Now you're ready to progress to the stuff of circuses! Your horse will learn to perform the curtsy bow, crossing legs & pivoting in both directions, adding the curtsy to the pivot, pivoting with one foreleg extended, the march or Spanish Walk, hesitation march mounted & dismounted, work on the pedestal, "strike a pose" with three spectacular silhouettes, work on a teeter-totter & gangplank, the rhumba, rearing & standing on one leg & walking on the hind legs. All very impressive! 90 min.

Western: General Interest



Ranch Hand: America's Ranching Through the Eyes of Today's Cowboys

Jack Sutton - See cowboying as it is today on real working ranches such as the Pitchfork in Texas, the Horse Creek in California and the Wilson Cattle Company of Nebraska. You'll feel like you're out on the range with these cowboys, and you'll root for them as they compete at the WRCA Ranch Hand Rodeo in Amarillo, Texas. A slice of real Americana that's so rare today. 1 hr., 18 min.




Collecting The Old West with Jack Sutton

Starting at the Autry Museum of Western Heritage, you'll tour the West in search of the people who are handing down cowboy traditions. Visit with collectors such as Melbourne Robinson, who features movie legend Buck Jones. Meet Dick Engel, a founding member of the Cowboy Collectors Association, and Dick Wietzell, who takes you through his home that includes a special Will James gallery of original drawings. Visit several auctions, including the Old West Collectibles Show in Grass Valley, California. This program will give you a greater appreciation and understanding of our unique and valuable heritage. 50 min.



BF - \$29.95 **Buckaroo Flavour: The Big Loop Country Dennis Timm**

If you want to get a taste of old time horsemanship and values, you'll have to travel a long way - to places where you can still find more cattle than people; to southwestern Idaho, southeastern Oregon, and northern Nevada. This DVD celebrates the traditions of the old timers in the Big Loop Country, as well as their history of ranching, horsemanship, artists, and craftsmen. Lots of beautiful scenery. horses, and examples of western artistry from contempo-



RH - \$19.95 Grandpa's Tractor

Jack Sutton - Travel back in time to the beginning of the 20th century, when half of America's population lived & worked on farms. In this DVD you'll explore the machine that transformed farming. The fascination and love for these old tractors is recounted by collectors of antique "farm iron." Your host takes you into Nebraska, California, and to Billings, Montana for the last days of America's largest antique farm tractor collection. A treat you and your family will enjoy for years! 60 min.

www.videovelocity.tv Visit us on the web:

Patrick and Cynthia Kennedy began Video Velocity in 1979, videotaping reined cow horse and cutting horse shows (NRCHA & PCCHA) in the West. In Texas, they were the official videographers for the world's richest cutting of 1984-86, "The Masters Cutting," and covered the NCHA Futurity in 1985.

Other productions include collectible automobiles, auto museums, and tourism. When not involved in video production, Patrick & Cynthia enjoy riding their own horses, and competing in dog agility with their Australian Shepherds. In addition to video production, Patrick is a widely published photographer and Cynthia is an award-winning writer and creator of fine art.









